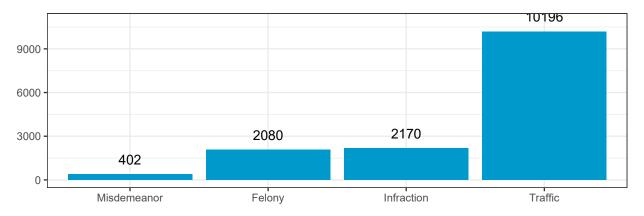
2022 Vance County Debt-Based Driver's License Suspension Fact Sheet

In January 2022 Vance County, NC had 27860 recorded cases with a guilty or responsible verdict and a court mandated fee. Of these, 46.7% of cases were in compliance and 53.3% of cases were in failure to comply (FTC) status. The majority of FTC cases were traffic violations.



Defendant Statistics and Demographics

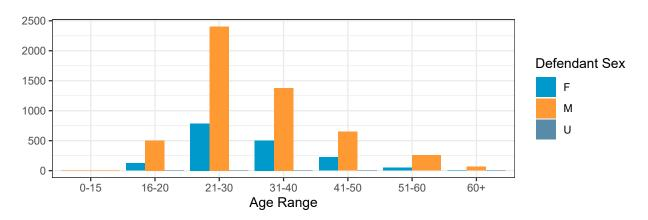
• 2379 people had 2 or more traffic cases in FTC status.

County	Total Number of Traffic Violation Cases with a FTC	Total Number of People with a Traffic Violation FTC		
Vance County	12081	7019		

• The majority of defendants with a traffic cases in FTC status were Black people (77%). With Black men having the most traffic violation cases in FTC status.

Defendant Race	F	M	U
Asian	2	1	0
Native American	3	4	0
Unknown	7	5	8
Other	18	143	0
Hispanic	31	276	0
White	385	762	0
Black	1252	4107	0

• The majority of defendants with a traffic cases in FTC status were 21-30 years old (46%).²

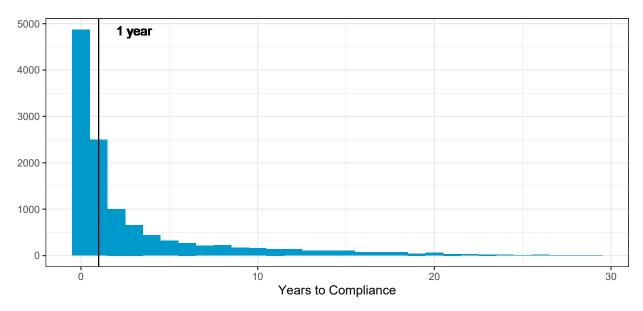


¹This estimate includes cases with guilty to lesser (GL), guilty (GU), prayer for judgement (PJ), responsible to lesser (RL), and responsible (RS) verdicts.

²While the age was not provided in the original data, it was calculated from the defendant's birthday and disposition date.

Length in FTC Status

• 53.5% of cases were in compliance after 1 year of receiving FTC status.



Years to Compliance	Black	White	Hispanic	Other	Unknown	Asian	Native Ameri- can	Total % of Cases
0-1	4579	1377	186	103	18	14	5	53.5
1-2	1133	295	40	18	6	1	2	12.7
2-3	638	157	10	5	1	0	0	6.9
3-4	435	109	5	3	1	0	1	4.7
4-5	272	65	4	5	0	1	0	3.0
5-10	911	165	16	13	4	0	1	9.5
10-15	511	100	8	4	1	0	1	5.3
15-20	268	61	2	6	1	0	0	2.9
20+	154	18	0	1	0	0	0	1.5

• For all traffic cases in Vance County in FTC status in January 2022, the average length in FTC was 16 years.

Years in FTC	Black	White	Hispanic	Other	Unknown	Asian	Native Ameri- can	Total % of Cases
0-1	129	32	16	3	1	0	0	1.5
1-5	1163	251	53	14	5	2	4	12.1
5-10	1277	228	49	10	2	2	0	12.7
10-15	1658	247	140	21	3	0	1	16.8
15-20	2176	364	117	15	2	0	1	21.7
20-30	2969	483	23	154	7	0	1	29.5
30+	560	122	0	20	4	0	0	5.7