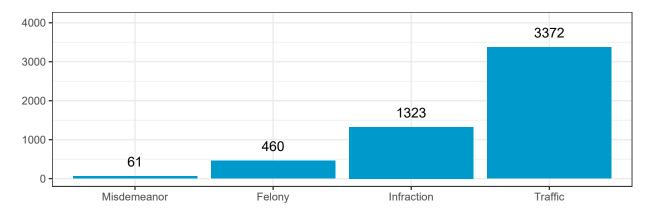
## 2022 Lee County Debt-Based Driver's License Suspension Fact Sheet

In January 2022 Lee County, NC had 12751 recorded cases with a guilty or responsible verdict and a court mandated fee. Of these, 59.1% of cases were in compliance and 40.9% of cases were in failure to comply (FTC) status. **The majority of FTC cases were traffic violations.** 



## **Defendant Statistics and Demographics**

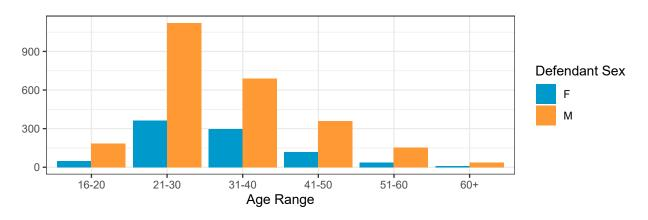
• 814 people had 2 or more traffic cases in FTC status.

County	Total Number of Traffic Violation Cases with a FTC	Total Number of People with a Traffic Violation FTC		
Lee County	4692	3426		

• The majority of defendants with a traffic cases in FTC status were Black people (47%). With Black men having the most traffic violation cases in FTC status.

Defendant Race	F	М	U
Unknown	0	3	1
Native American	7	9	0
Other	17	111	0
White	300	592	0
Hispanic	105	664	0
Black	446	1171	0

The majority of defendants with a traffic cases in FTC status were 21-30 years old (43%).<sup>2</sup>

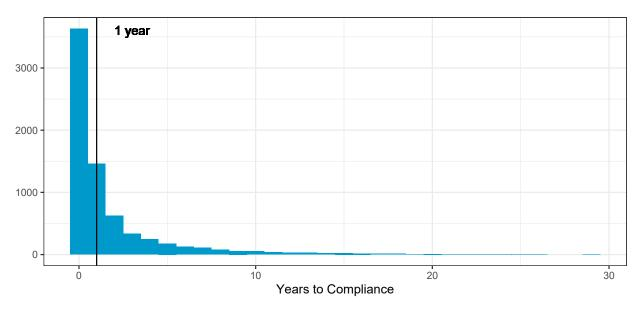


<sup>&</sup>lt;sup>1</sup>This estimate includes cases with guilty to lesser (GL), guilty (GU), prayer for judgement (PJ), responsible to lesser (RL), and responsible (RS) verdicts.

<sup>&</sup>lt;sup>2</sup>While the age was not provided in the original data, it was calculated from the defendant's birthday and disposition date.

## **Length in FTC Status**

• 63.7% of cases were in compliance after 1 year of receiving FTC status.



Years to Compliance	Black	White	Hispanic	Other	Native Ameri- can	Asian	Unknown	Total % of Cases
0-1	2173	1561	633	126	10	6	4	63.7
1-2	445	324	122	20	5	0	3	13.0
2-3	227	137	44	18	1	1	1	6.1
3-4	153	83	37	4	2	0	0	3.9
4-5	118	75	22	3	1	0	0	3.1
5-10	260	159	54	10	2	0	1	6.9
10-15	92	33	10	1	0	0	0	1.9
15-20	53	11	4	5	0	0	0	1.0
20+	25	6	0	3	0	0	0	0.5

• For all traffic cases in Lee County in FTC status in January 2022, the average length in FTC was 11 years.

Years in FTC	Black	White	Hispanic	Other	Native American	Unknown	Total % of Cases
0-1	174	91	46	10	1	0	6.8
1-5	651	313	176	38	4	1	25.1
5-10	554	321	211	17	5	0	23.5
10-15	282	149	231	9	4	1	14.4
15-20	241	113	181	7	2	0	11.5
20-30	404	210	129	99	2	2	18.0
30+	14	12	0	5	0	0	0.7