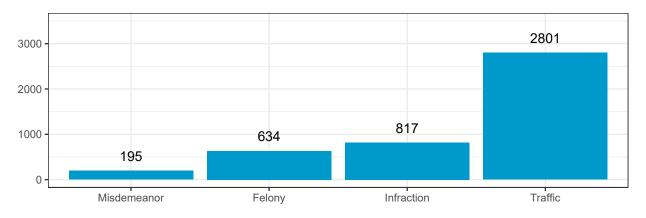
## 2022 Lenoir County Debt-Based Driver's License Suspension Fact Sheet

In January 2022 Lenoir County, NC had 11494 recorded cases with a guilty or responsible verdict and a court mandated fee. Of these, 61.3% of cases were in compliance and 38.7% of cases were in failure to comply (FTC) status. The majority of FTC cases were traffic violations.



## **Defendant Statistics and Demographics**

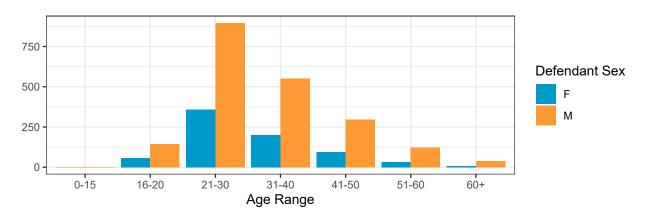
• 526 people had 2 or more traffic cases in FTC status.

County	Total Number of Traffic Violation Cases with a FTC	Total Number of People with a Traffic Violation FTC		
Lenoir County	3524	2816		

• The majority of defendants with a traffic cases in FTC status were Black people (69%). With Black men having the most traffic violation cases in FTC status.

Defendant Race	F	М
Native American	5	1
Unknown	0	2
Other	5	61
Hispanic	26	177
White	177	417
Black	537	1407

The majority of defendants with a traffic cases in FTC status were 21-30 years old (45%).<sup>2</sup>

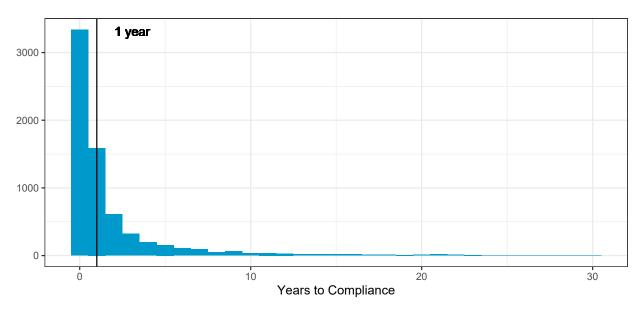


<sup>&</sup>lt;sup>1</sup>This estimate includes cases with guilty to lesser (GL), guilty (GU), prayer for judgement (PJ), responsible to lesser (RL), and responsible (RS) verdicts.

<sup>&</sup>lt;sup>2</sup>While the age was not provided in the original data, it was calculated from the defendant's birthday and disposition date.

## **Length in FTC Status**

• 63.3% of cases were in compliance after 1 year of receiving FTC status.



Years to Compliance	Black	White	Hispanic	Other	Asian	Native Ameri- can	Unknown	Total % of Cases
0-1	2924	1185	105	58	3	3	0	63.3
1-2	665	225	15	10	0	0	0	13.5
2-3	317	122	10	3	0	0	1	6.7
3-4	200	62	4	0	0	0	1	4.0
4-5	119	50	3	0	0	0	1	2.6
5-10	299	90	5	7	0	0	0	5.9
10-15	99	28	2	3	0	1	1	2.0
15-20	57	9	0	1	0	0	0	1.0
20+	53	13	0	0	0	0	0	1.0

• For all traffic cases in Lenoir County in FTC status in January 2022, the average length in FTC was 13 years.

Years in FTC	Black	White	Hispanic	Other	Native American	Unknown	Total % of Cases
0-1	223	64	20	2	0	0	8.5
1-5	800	195	30	13	2	1	28.7
5-10	389	120	34	9	1	0	15.3
10-15	176	58	65	1	0	3	8.4
15-20	193	46	49	3	1	0	8.1
20-30	675	207	41	55	2	0	27.0
30+	97	47	0	3	0	0	4.1