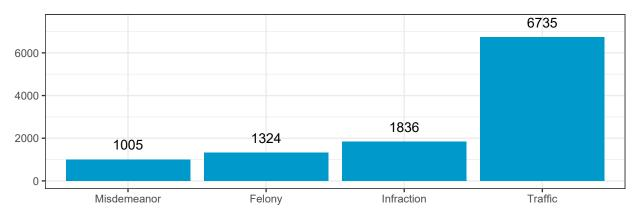
## 2022 Mecklenburg County Debt-Based Driver's License Suspension Fact Sheet

In January 2022 Mecklenburg County, NC had 73696 recorded cases with a guilty or responsible verdict and a court mandated fee.<sup>1</sup> Of these, 85.2% of cases were in compliance and 14.8% of cases were in failure to comply (FTC) status. **The majority of FTC cases were traffic violations.** 



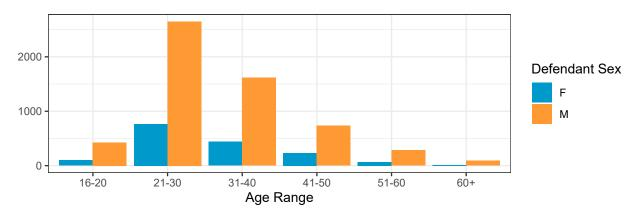
## **Defendant Statistics and Demographics**

• 377 people had 2 or more traffic cases in FTC status.

County	Total Number of Traffic Violation Cases with a FTC	Total Number of People with a Traffic Violation FTC		
Mecklenburg County	7839	7414		

• The majority of defendants with a traffic cases in FTC status were Black people (56%). With Black men having the most traffic violation cases in FTC status.

Defendant Race	F	М
Native American	3	10
Unknown	1	23
Asian	6	25
Other	22	80
White	377	1265
Hispanic	128	1354
Black	1081	3039



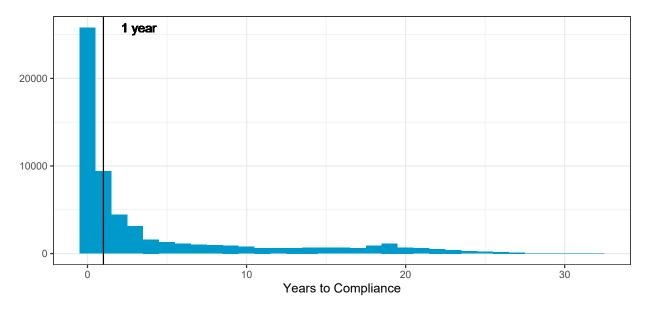
• The majority of defendants with a traffic cases in FTC status were 21-30 years old (46%).<sup>2</sup>

<sup>2</sup>While the age was not provided in the original data, it was calculated from the defendant's birthday and disposition date.

<sup>&</sup>lt;sup>1</sup>This estimate includes cases with guilty to lesser (GL), guilty (GU), prayer for judgement (PJ), responsible to lesser (RL), and responsible (RS) verdicts.

## Length in FTC Status

• 52.5% of cases were in compliance after 1 year of receiving FTC status.



Years to Compliance	Black	White	Hispanic	Other	Asian	Native Ameri-	Unknown	Total % of Cases
						can		
0-1	18757	9052	2508	611	213	60	35	52.5
1-2	3839	1404	356	69	20	6	7	9.6
2-3	2623	820	313	33	14	8	5	6.4
3-4	1666	509	144	16	4	4	2	3.9
4-5	957	311	97	6	3	1	3	2.3
5-10	3503	1034	449	25	21	12	9	8.5
10-15	2124	529	479	24	6	4	2	5.3
15-20	2894	766	351	43	6	2	3	6.8
20+	2004	648	42	43	1	5	2	4.6

• For all traffic cases in Mecklenburg County in FTC status in January 2022, the average length in FTC was 11 years.

Years in FTC	Black	White	Hispanic	Other	Asian	Native Ameri-	Unknown	Total % of Cases
						can		
0-1	111	73	28	8	5	0	0	2.9
1-5	2483	452	428	54	12	7	4	43.8
5-10	263	171	102	1	3	3	15	7.1
10-15	257	163	357	3	3	0	0	10.0
15-20	338	235	522	11	6	3	3	14.2
20-30	906	585	108	30	3	2	3	20.9
30+	58	26	0	1	0	0	0	1.1