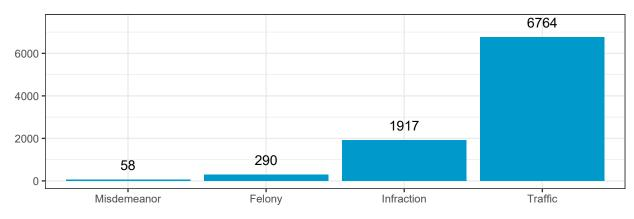
2022 Orange County Debt-Based Driver's License Suspension Fact Sheet

In January 2022 Orange County, NC had 36620 recorded cases with a guilty or responsible verdict and a court mandated fee.¹ Of these, 75.3% of cases were in compliance and 24.7% of cases were in failure to comply (FTC) status. **The majority of FTC cases were traffic violations.**



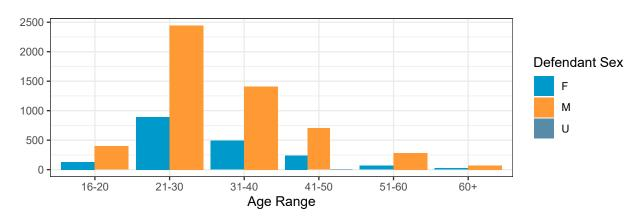
Defendant Statistics and Demographics

• 1019 people had 2 or more traffic cases in FTC status.

County	Total Number of Traffic Violation Cases with a FTC	Total Number of People with a Traffic Violation I			
Orange County	8622	7178			

• The majority of defendants with a traffic cases in FTC status were Black people (53%). With Black men having the most traffic violation cases in FTC status.

Defendant Race	F	М	U	
Native American	5	5	0	
Unknown	5	11	4	
Asian	9	17	0	
Other	37	188	0	
Hispanic	132	888	0	
White	616	1441	0	
Black	1041	2776	0	



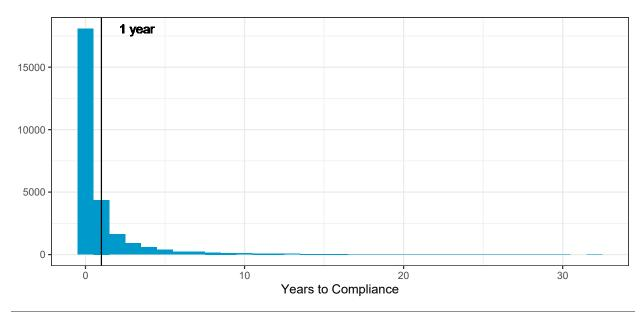
• The majority of defendants with a traffic cases in FTC status were 21-30 years old (47%).²

¹This estimate includes cases with guilty to lesser (GL), guilty (GU), prayer for judgement (PJ), responsible to lesser (RL), and responsible (RS) verdicts.

²While the age was not provided in the original data, it was calculated from the defendant's birthday and disposition date.

Length in FTC Status

• 76.4% of cases were in compliance after 1 year of receiving FTC status.



Years to Compliance	Black	White	Hispanic	Other	Asian	Native Ameri-	Unknown	Total % of Cases
						can		
0-1	10026	7938	1551	716	275	57	23	76.4
1-2	1445	769	154	48	18	4	2	9.1
2-3	694	386	74	17	4	2	0	4.4
3-4	431	239	39	12	3	1	0	2.7
4-5	277	148	28	10	1	0	0	1.7
5-10	552	301	60	12	9	2	0	3.5
10-15	224	106	24	7	1	1	1	1.4
15-20	122	32	6	0	0	0	0	0.6
20+	63	28	1	2	0	0	0	0.3

• For all traffic cases in Orange County in FTC status in January 2022, the average length in FTC was 13 years.

Years in FTC	Black	White	Hispanic	Other	Asian	Native Ameri-	Unknown	Total % of Cases
						can		
0-1	685	217	79	34	5	0	0	11.7
1-5	1164	490	245	50	8	3	5	22.6
5-10	604	347	203	31	4	1	4	13.7
10-15	417	327	379	52	4	1	3	13.6
15-20	353	262	204	38	3	3	2	10.0
20-30	1122	751	89	46	2	3	9	23.3
30+	291	133	0	13	0	0	0	5.0