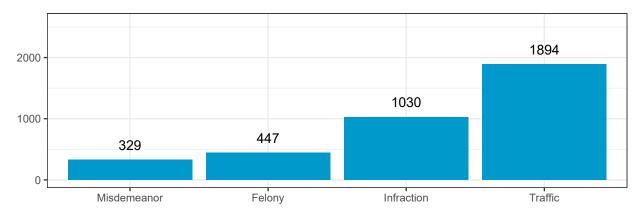
## 2022 Pender County Debt-Based Driver's License Suspension Fact Sheet

In January 2022 Pender County, NC had 11406 recorded cases with a guilty or responsible verdict and a court mandated fee. Of these, 67.6% of cases were in compliance and 32.4% of cases were in failure to comply (FTC) status. The majority of FTC cases were traffic violations.



## **Defendant Statistics and Demographics**

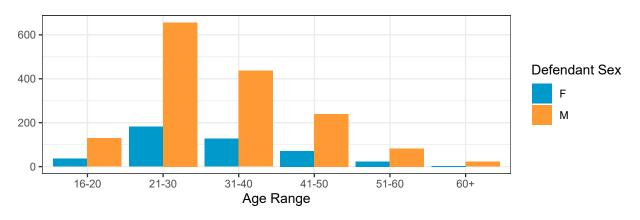
• 274 people had 2 or more traffic cases in FTC status.

County	Total Number of Traffic Violation Cases with a FTC	Total Number of People with a Traffic Violation FTC		
Pender County	2334	2013		

• The majority of defendants with a traffic cases in FTC status were White people (52%). With White men having the most traffic violation cases in FTC status.

Defendant Race	M	F
Unknown	1	1
Asian	3	0
Native American	3	3
Other	53	6
Hispanic	159	24
Black	578	144
White	772	266

• The majority of defendants with a traffic cases in FTC status were 21-30 years old (42%).<sup>2</sup>

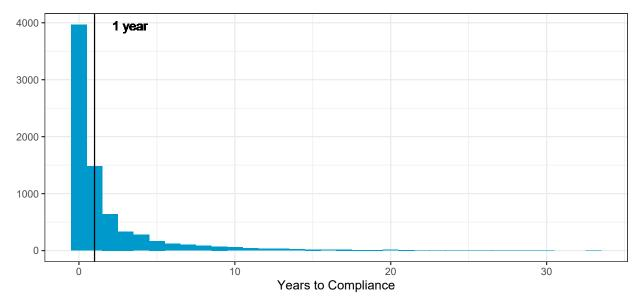


<sup>&</sup>lt;sup>1</sup>This estimate includes cases with guilty to lesser (GL), guilty (GU), prayer for judgement (PJ), responsible to lesser (RL), and responsible (RS) verdicts.

<sup>&</sup>lt;sup>2</sup>While the age was not provided in the original data, it was calculated from the defendant's birthday and disposition date.

## **Length in FTC Status**

• 64% of cases were in compliance after 1 year of receiving FTC status.



Years to Compliance	White	Black	Hispanic	Other	Native Ameri- can	Asian	Unknown	Total % of Cases
0-1	2719	1669	209	87	17	6	3	64.0
1-2	493	373	30	11	3	0	1	12.4
2-3	247	198	17	5	1	1	1	6.4
3-4	166	112	10	2	1	0	1	4.0
4-5	115	90	2	3	1	0	0	2.9
5-10	233	232	14	13	1	0	0	6.7
10-15	76	77	5	3	1	0	0	2.2
15-20	28	40	1	1	0	0	0	1.0
20+	16	20	0	1	0	0	0	0.5

• For all traffic cases in Pender County in FTC status in January 2022, the average length in FTC was 15 years.

Years in FTC	White	Black	Hispanic	Other	Asian	Native Ameri- can	Unknown	Total % of Cases
0-1	87	76	36	4	1	1	1	8.7
1-5	232	163	54	8	1	1	1	19.5
5-10	155	79	19	1	0	2	0	10.8
10-15	103	60	36	2	0	0	0	8.5
15-20	150	97	55	3	1	0	0	12.9
20-30	427	322	13	50	0	3	0	34.5
30+	67	44	0	10	0	0	0	5.1