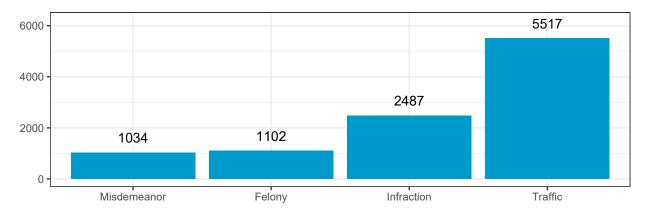
2022 Pitt County Debt-Based Driver's License Suspension Fact Sheet

In January 2022 Pitt County, NC had 25232 recorded cases with a guilty or responsible verdict and a court mandated fee. Of these, 59.8% of cases were in compliance and 40.2% of cases were in failure to comply (FTC) status. **The majority of FTC cases were traffic violations.**



Defendant Statistics and Demographics

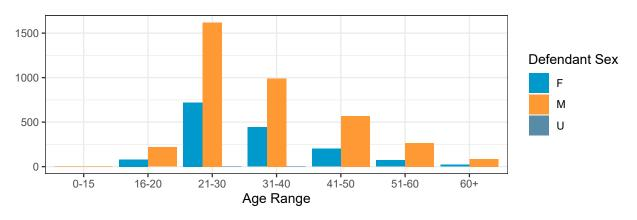
• 874 people had 2 or more traffic cases in FTC status.

County	Total Number of Traffic Violation Cases with a FTC	Total Number of People with a Traffic Violation FTC		
Pitt County	6520	5319		

• The majority of defendants with a traffic cases in FTC status were Black people (72%). With Black men having the most traffic violation cases in FTC status.

Defendant Race	F	М	U
Asian	2	2	0
Unknown	1	4	3
Native American	2	6	0
Other	15	81	0
Hispanic	22	196	0
White	368	789	0
Black	1131	2689	0

• The majority of defendants with a traffic cases in FTC status were 21-30 years old (44%).²

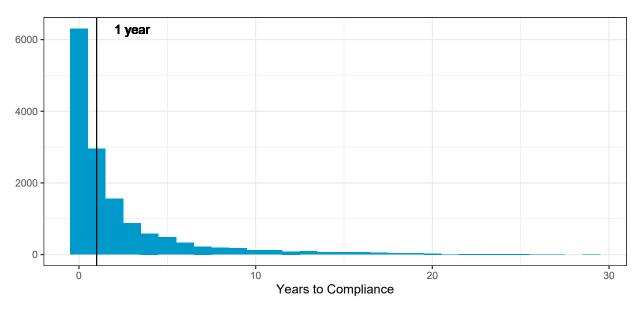


¹This estimate includes cases with guilty to lesser (GL), guilty (GU), prayer for judgement (PJ), responsible to lesser (RL), and responsible (RS) verdicts.

²While the age was not provided in the original data, it was calculated from the defendant's birthday and disposition date.

Length in FTC Status

• 55.2% of cases were in compliance after 1 year of receiving FTC status.



Years to Compliance	Black	White	Hispanic	Other	Asian	Native Ameri- can	Unknown	Total % of Cases
0-1	5435	2131	167	100	7	7	6	55.2
1-2	1480	504	32	9	1	1	2	14.3
2-3	866	247	15	5	0	1	2	8.0
3-4	531	128	7	5	0	0	0	4.7
4-5	441	110	8	4	2	0	0	4.0
5-10	946	229	6	9	1	1	4	8.4
10-15	374	81	3	3	0	0	2	3.3
15-20	181	37	1	3	0	0	1	1.6
20+	88	11	0	0	0	0	0	0.7

• For all traffic cases in Pitt County in FTC status in January 2022, the average length in FTC was 9 years.

Years in FTC	Black	White	Hispanic	Other	Native	Asian	Unknown	Total %
					Ameri-			of Cases
					can			
0-1	515	121	28	15	2	0	0	10.3
1-5	1890	481	72	31	2	1	2	37.6
5-10	1257	350	52	13	2	2	1	25.4
10-15	154	69	39	3	0	0	1	4.0
15-20	263	107	38	5	2	1	0	6.3
20-30	633	228	19	43	1	0	4	14.1
30+	101	49	0	4	0	0	0	2.3