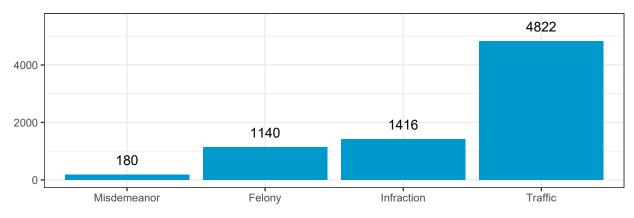
2022 Brunswick County Debt-Based Driver's License Suspension Fact Sheet

In January 2022 Brunswick County, NC had 18626 recorded cases with a guilty or responsible verdict and a court mandated fee.¹ Of these, 59.4% of cases were in compliance and 40.6% of cases were in failure to comply (FTC) status. **The majority of FTC cases were traffic violations.**



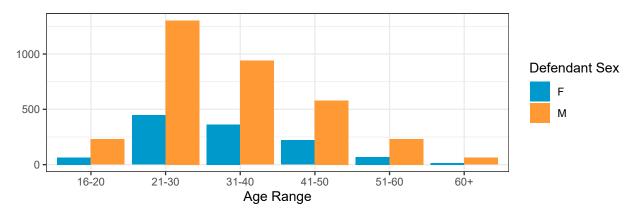
Defendant Statistics and Demographics

• 974 people had 2 or more traffic cases in FTC status.

County	Total Number of Traffic Violation Cases with a FTC	Total Number of People with a Traffic Violation FTC
Brunswick County	5933	4555

• The majority of defendants with a traffic cases in FTC status were White people (57%). With White men having the most traffic violation cases in FTC status.

Defendant Race	F	М
Asian	2	2
Unknown	0	4
Native American	11	51
Other	14	61
Hispanic	60	531
Black	261	949
White	833	1775



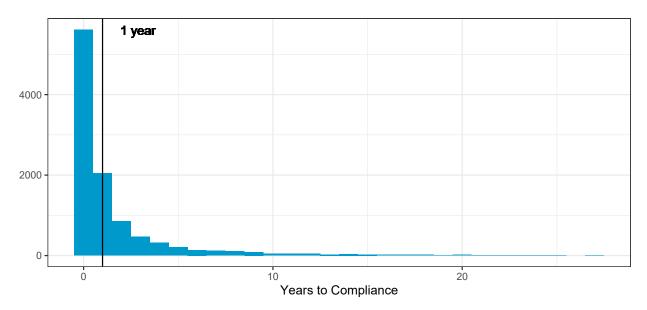
• The majority of defendants with a traffic cases in FTC status were 21-30 years old (39%).²

¹This estimate includes cases with guilty to lesser (GL), guilty (GU), prayer for judgement (PJ), responsible to lesser (RL), and responsible (RS) verdicts.

²While the age was not provided in the original data, it was calculated from the defendant's birthday and disposition date.

Length in FTC Status

• 66.7% of cases were in compliance after 1 year of receiving FTC status.



Years to Compliance	White	Black	Hispanic	Other	Native Ameri- can	Asian	Unknown	Total % of Cases
0-1	4295	1810	379	118	90	12	5	66.7
1-2	781	359	37	11	12	1	0	11.9
2-3	422	173	25	7	5	0	0	6.3
3-4	235	125	12	3	2	0	0	3.7
4-5	164	67	13	4	1	0	1	2.5
5-10	359	186	20	6	3	0	1	5.7
10-15	112	65	7	3	0	0	0	1.9
15-20	66	40	2	0	0	1	0	1.1
20+	8	15	0	0	0	0	0	0.2

• For all traffic cases in Brunswick County in FTC status in January 2022, the average length in FTC was 11 years.

Years in FTC	White	Black	Hispanic	Native Ameri-	Other	Asian	Unknown	Total % of Cases
				can				
0-1	247	117	32	5	4	0	0	6.8
1-5	900	381	100	29	26	2	1	24.1
5-10	650	363	112	20	12	3	0	19.4
10-15	482	218	269	8	7	0	4	16.6
15-20	576	222	167	14	12	0	0	16.6
20-30	535	287	46	5	29	0	0	15.1
30+	62	17	0	0	1	0	0	1.3