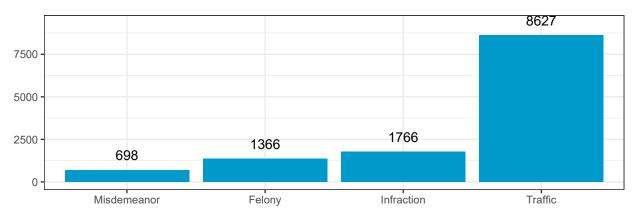
2022 Cabarrus County Debt-Based Driver's License Suspension Fact Sheet

In January 2022 Cabarrus County, NC had 41833 recorded cases with a guilty or responsible verdict and a court mandated fee.¹ Of these, 70.2% of cases were in compliance and 29.8% of cases were in failure to comply (FTC) status. **The majority of FTC cases were traffic violations.**



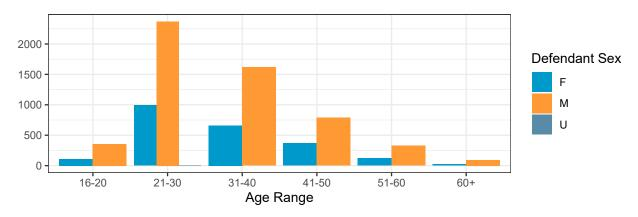
Defendant Statistics and Demographics

• 1467 people had 2 or more traffic cases in FTC status.

County	Total Number of Traffic Violation Cases with a FTC	Total Number of People with a Traffic Violation FT			
Cabarrus County	9997	7830			

• The majority of defendants with a traffic cases in FTC status were Black people (48%). With Black men having the most traffic violation cases in FTC status.

Defendant Race	F	М	U
Native American	6	11	0
Asian	5	12	0
Unknown	1	12	0
Other	31	121	0
Hispanic	173	895	1
White	903	1931	0
Black	1156	2571	0



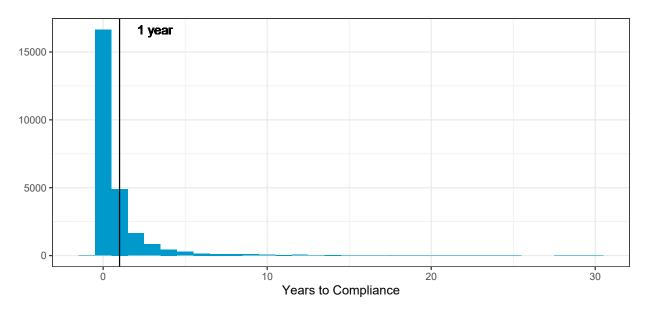
• The majority of defendants with a traffic cases in FTC status were 21-30 years old (43%).²

²While the age was not provided in the original data, it was calculated from the defendant's birthday and disposition date.

¹This estimate includes cases with guilty to lesser (GL), guilty (GU), prayer for judgement (PJ), responsible to lesser (RL), and responsible (RS) verdicts.

Length in FTC Status

• 77.7% of cases were in compliance after 1 year of receiving FTC status.



Years to Compliance	Black	White	Hispanic	Other	Asian	Native Ameri-	Unknown	Total % of Cases
						can		
0-1	10285	7442	1484	340	78	35	24	77.7
1-2	1459	914	197	36	5	3	6	10.3
2-3	623	416	82	12	2	0	3	4.5
3-4	337	208	49	9	0	0	2	2.4
4-5	199	130	11	3	1	0	0	1.4
5-10	335	244	38	12	2	1	1	2.5
10-15	82	110	14	3	0	0	0	0.8
15-20	40	26	2	1	1	0	0	0.3
20+	22	10	0	0	0	0	0	0.1

• For all traffic cases in Cabarrus County in FTC status in January 2022, the average length in FTC was 8 years.

Years in FTC	Black	White	Hispanic	Other	Asian	Native Ameri-	Unknown	Total % of Cases
						can		
0-1	876	435	143	38	6	2	1	14.9
1-5	2051	1342	410	60	4	9	5	38.6
5-10	786	607	200	23	2	1	6	16.2
10-15	401	444	187	12	2	2	1	10.4
15-20	332	411	239	3	4	4	1	9.9
20-30	291	417	81	58	0	2	0	8.5
30+	80	65	0	0	0	0	0	1.4