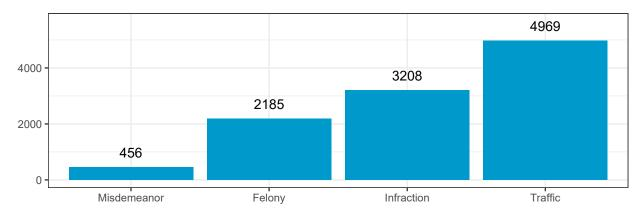
## 2022 Caldwell County Debt-Based Driver's License Suspension Fact Sheet

In January 2022 Caldwell County, NC had 23077 recorded cases with a guilty or responsible verdict and a court mandated fee.<sup>1</sup> Of these, 53.1% of cases were in compliance and 46.9% of cases were in failure to comply (FTC) status. **The majority of FTC cases were traffic violations.** 



## **Defendant Statistics and Demographics**

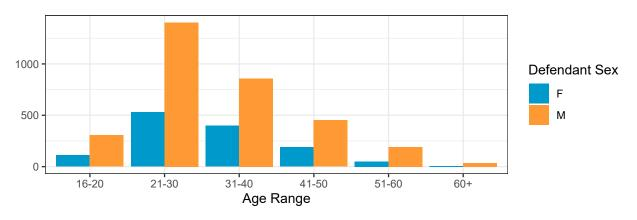
• 1450 people had 2 or more traffic cases in FTC status.

County	Total Number of Traffic Violation Cases with a FTC	Total Number of People with a Traffic Violation FTC			
Caldwell County	7177	4540			

• The majority of defendants with a traffic cases in FTC status were White people (76%). With White men having the most traffic violation cases in FTC status.

Defendant Race	F	М	U
Native American	3	3	0
Asian	2	8	0
Unknown	2	8	2
Other	8	19	0
Hispanic	29	219	0
Black	175	598	0
White	1067	2396	0

• The majority of defendants with a traffic cases in FTC status were 21-30 years old (43%).<sup>2</sup>

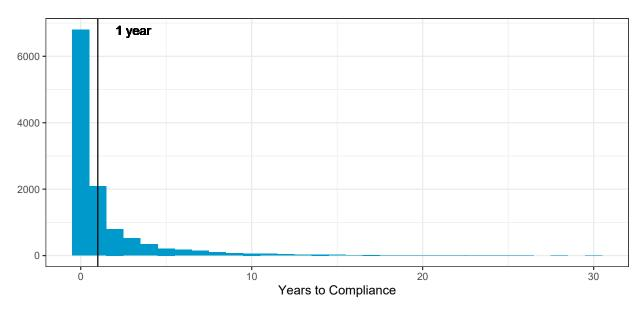


<sup>&</sup>lt;sup>1</sup>This estimate includes cases with guilty to lesser (GL), guilty (GU), prayer for judgement (PJ), responsible to lesser (RL), and responsible (RS) verdicts.

<sup>&</sup>lt;sup>2</sup>While the age was not provided in the original data, it was calculated from the defendant's birthday and disposition date.

## **Length in FTC Status**

• 69.2% of cases were in compliance after 1 year of receiving FTC status.



Years to Compliance	White	Black	Hispanic	Other	Asian	Unknown	Native Ameri- can	Total % of Cases
0-1	6195	1248	244	63	19	13	2	69.2
1-2	1042	175	19	7	2	4	0	11.1
2-3	494	103	14	4	1	3	1	5.5
3-4	344	58	13	2	0	0	0	3.7
4-5	208	44	4	2	1	2	0	2.3
5-10	509	104	12	2	1	0	2	5.6
10-15	140	50	3	0	0	0	0	1.7
15-20	35	25	1	0	0	0	0	0.5
20+	31	9	0	0	0	0	0	0.4

• For all traffic cases in Caldwell County in FTC status in January 2022, the average length in FTC was 11 years.

Years in FTC	White	Black	Hispanic	Other	Asian	Unknown	Native Ameri-	Total % of Cases
							can	
0-1	386	80	22	4	2	1	0	6.9
1-5	1441	308	62	11	2	1	3	25.4
5-10	1450	276	66	5	6	3	3	25.2
10-15	627	122	60	6	4	5	0	11.5
15-20	599	143	63	4	5	2	0	11.4
20-30	908	229	41	6	2	3	4	16.6
30+	189	33	0	0	0	0	0	3.1