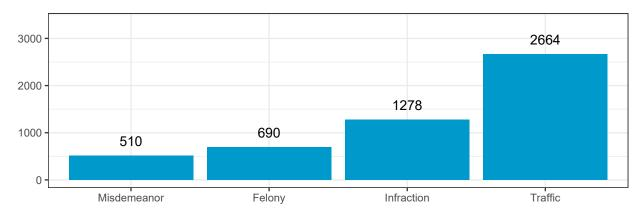
## 2022 Carteret County Debt-Based Driver's License Suspension Fact Sheet

In January 2022 Carteret County, NC had 10925 recorded cases with a guilty or responsible verdict and a court mandated fee.<sup>1</sup> Of these, 52.9% of cases were in compliance and 47.1% of cases were in failure to comply (FTC) status. **The majority of FTC cases were traffic violations.** 



## **Defendant Statistics and Demographics**

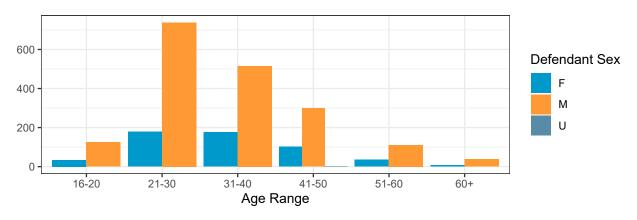
• 532 people had 2 or more traffic cases in FTC status.

| County          | Total Number of Traffic Violation Cases with a FTC | Total Number of People with a Traffic Violation FTC |  |  |
|-----------------|--|---|--|--|
| Carteret County | 3202   | 2372  |  |  |

• The majority of defendants with a traffic cases in FTC status were White people (67%). With White men having the most traffic violation cases in FTC status.

| Defendant Race  | F   | М    | U |
|-----------------|-----|------|---|
| Asian           | 1   | 4    | 0 |
| Unknown         | 1   | 4    | 0 |
| Native American | 3   | 11   | 0 |
| Other           | 6   | 30   | 0 |
| Hispanic        | 19  | 157  | 0 |
| Black           | 80  | 463  | 0 |
| White           | 425 | 1166 | 1 |

• The majority of defendants with a traffic cases in FTC status were 21-30 years old (39%).<sup>2</sup>

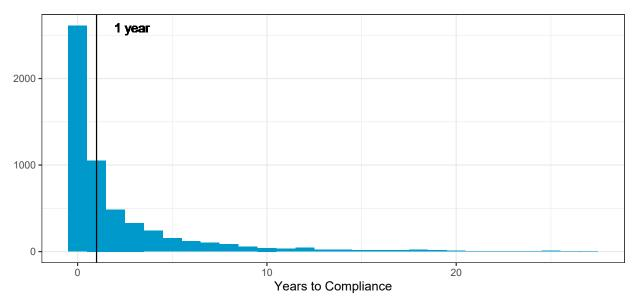


<sup>&</sup>lt;sup>1</sup>This estimate includes cases with guilty to lesser (GL), guilty (GU), prayer for judgement (PJ), responsible to lesser (RL), and responsible (RS) verdicts.

<sup>&</sup>lt;sup>2</sup>While the age was not provided in the original data, it was calculated from the defendant's birthday and disposition date.

## **Length in FTC Status**

• 58.5% of cases were in compliance after 1 year of receiving FTC status.



| Years to Compliance | White | Black | Hispanic | Other | Native<br>Ameri-<br>can | Asian | Unknown | Total %<br>of Cases |
|---------------------|-------|-------|----------|-------|-------------------------|-------|---------|---------------------|
| 0-1                 | 2447  | 553   | 102      | 44    | 8                       | 6     | 3       | 58.5                |
| 1-2                 | 507   | 125   | 15       | 5     | 1                       | 0     | 0       | 12.1                |
| 2-3                 | 302   | 62    | 13       | 3     | 1                       | 0     | 0       | 7.0                 |
| 3-4                 | 233   | 52    | 5        | 1     | 0                       | 1     | 0       | 5.4                 |
| 4-5                 | 151   | 38    | 3        | 2     | 0                       | 0     | 0       | 3.6                 |
| 5-10                | 347   | 104   | 11       | 2     | 1                       | 0     | 0       | 8.6                 |
| 10-15               | 88    | 52    | 2        | 1     | 2                       | 0     | 0       | 2.7                 |
| 15-20               | 46    | 32    | 1        | 0     | 0                       | 0     | 0       | 1.5                 |
| 20+                 | 19    | 20    | 0        | 0     | 0                       | 0     | 0       | 0.7                 |

• For all traffic cases in Carteret County in FTC status in January 2022, the average length in FTC was 12 years.

| Years in FTC | White | Black | Hispanic | Other | Unknown | Asian | Native<br>Ameri-<br>can | Total %<br>of Cases |
|--------------|-------|-------|----------|-------|---------|-------|-------------------------|---------------------|
| 0-1          | 140   | 30    | 9        | 8     | 2       | 1     | 1                       | 6.0                 |
| 1-5          | 492   | 128   | 43       | 13    | 0       | 4     | 7                       | 21.4                |
| 5-10         | 493   | 160   | 28       | 8     | 1       | 1     | 5                       | 21.7                |
| 10-15        | 346   | 104   | 68       | 5     | 1       | 0     | 2                       | 16.4                |
| 15-20        | 179   | 87    | 41       | 2     | 0       | 0     | 3                       | 9.7                 |
| 20-30        | 474   | 239   | 24       | 17    | 3       | 0     | 3                       | 23.7                |
| 30+          | 22    | 12    | 0        | 0     | 0       | 0     | 0                       | 1.1                 |