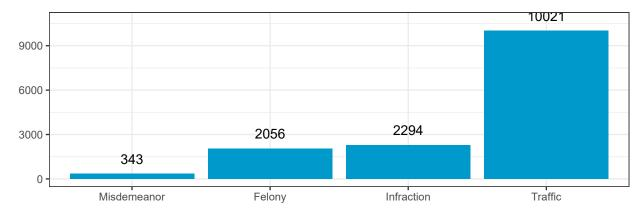
## 2022 Catawba County Debt-Based Driver's License Suspension Fact Sheet

In January 2022 Catawba County, NC had 32869 recorded cases with a guilty or responsible verdict and a court mandated fee.<sup>1</sup> Of these, 55.2% of cases were in compliance and 44.8% of cases were in failure to comply (FTC) status. **The majority of FTC cases were traffic violations.** 



## **Defendant Statistics and Demographics**

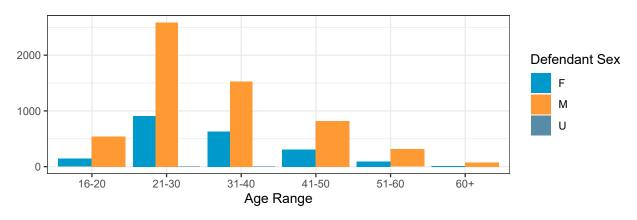
• 2297 people had 2 or more traffic cases in FTC status.

County	Total Number of Traffic Violation Cases with a FTC	Total Number of People with a Traffic Violation FTC			
Catawba County	12304	7983			

• The majority of defendants with a traffic cases in FTC status were White people (58%). With White men having the most traffic violation cases in FTC status.

F	М	U
0	2	1
3	10	0
3	43	0
22	105	0
100	833	1
557	1690	0
1413	3195	0
	3 3 22 100 557	0 2 3 10 3 43 22 105 100 833 557 1690

• The majority of defendants with a traffic cases in FTC status were 21-30 years old (44%).<sup>2</sup>

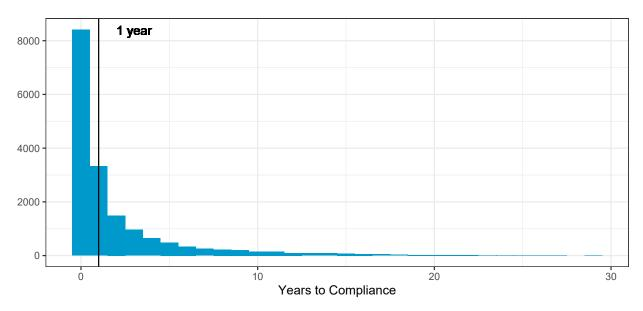


<sup>&</sup>lt;sup>1</sup>This estimate includes cases with guilty to lesser (GL), guilty (GU), prayer for judgement (PJ), responsible to lesser (RL), and responsible (RS) verdicts.

<sup>&</sup>lt;sup>2</sup>While the age was not provided in the original data, it was calculated from the defendant's birthday and disposition date.

## **Length in FTC Status**

• 59.4% of cases were in compliance after 1 year of receiving FTC status.



Years to Compliance	White	Black	Hispanic	Other	Asian	Native Ameri- can	Unknown	Total % of Cases
0-1	6296	2439	828	209	125	12	6	59.4
1-2	1347	614	99	28	26	1	0	12.7
2-3	735	335	59	21	11	0	0	7.0
3-4	465	254	34	10	5	1	0	4.6
4-5	344	171	36	7	11	0	0	3.4
5-10	763	484	51	22	7	2	1	8.0
10-15	257	251	14	4	0	1	0	3.2
15-20	109	108	2	1	2	0	0	1.3
20+	32	49	0	2	0	0	0	0.5

• For all traffic cases in Catawba County in FTC status in January 2022, the average length in FTC was 12 years.

Years in FTC	White	Black	Hispanic	Other	Asian	Native	Unknown	Total %
						Ameri-		of Cases
						can		
0-1	459	241	66	20	6	1	0	6.4
1-5	1538	825	157	33	23	6	1	20.9
5-10	1384	774	243	27	8	7	1	19.8
10-15	1083	642	341	16	16	0	0	17.0
15-20	1167	720	323	22	9	6	2	18.2
20-30	1109	622	149	52	9	2	2	15.8
30+	166	62	0	4	0	0	0	1.9