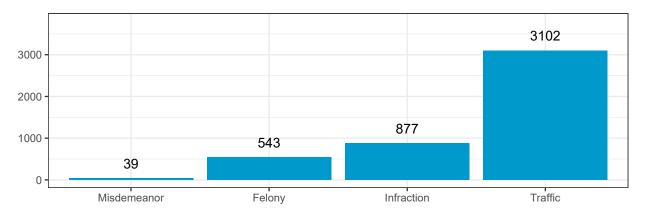
## 2022 Cleveland County Debt-Based Driver's License Suspension Fact Sheet

In January 2022 Cleveland County, NC had 13497 recorded cases with a guilty or responsible verdict and a court mandated fee.<sup>1</sup> Of these, 66.2% of cases were in compliance and 33.8% of cases were in failure to comply (FTC) status. **The majority of FTC cases were traffic violations.** 



## **Defendant Statistics and Demographics**

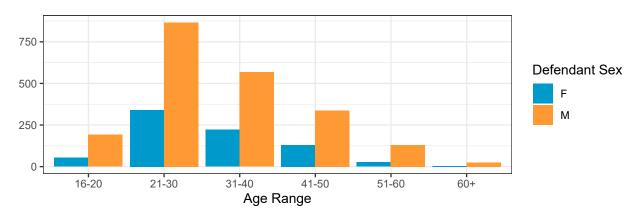
• 573 people had 2 or more traffic cases in FTC status.

County	Total Number of Traffic Violation Cases with a FTC	Total Number of People with a Traffic Violation F			
Cleveland County	3642	2905			

• The majority of defendants with a traffic cases in FTC status were Black people (51%). With Black men having the most traffic violation cases in FTC status.

Defendant Race	F	М
Asian	1	1
Unknown	1	1
Native American	0	2
Other	4	8
Hispanic	13	72
White	405	918
Black	356	1123

• The majority of defendants with a traffic cases in FTC status were 21-30 years old (42%).<sup>2</sup>

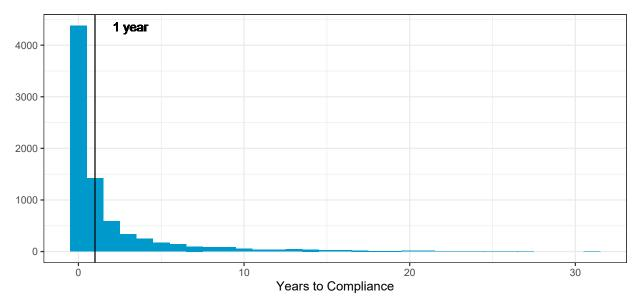


<sup>&</sup>lt;sup>1</sup>This estimate includes cases with guilty to lesser (GL), guilty (GU), prayer for judgement (PJ), responsible to lesser (RL), and responsible (RS) verdicts.

<sup>&</sup>lt;sup>2</sup>While the age was not provided in the original data, it was calculated from the defendant's birthday and disposition date.

## **Length in FTC Status**

• 66.5% of cases were in compliance after 1 year of receiving FTC status.



Years to Compliance	Black	White	Hispanic	Other	Asian	Native Ameri- can	Unknown	Total % of Cases
0-1	2722	2346	83	33	6	5	4	66.5
1-2	439	392	10	2	1	0	0	10.8
2-3	235	187	7	2	1	0	0	5.5
3-4	157	129	7	0	0	1	0	3.8
4-5	105	86	4	2	0	0	0	2.5
5-10	289	225	9	2	0	0	0	6.7
10-15	134	62	4	0	0	0	0	2.6
15-20	63	25	1	1	0	0	0	1.2
20+	32	9	0	0	0	0	0	0.5

• For all traffic cases in Cleveland County in FTC status in January 2022, the average length in FTC was 13 years.

Years in FTC	White							
rearsinire	vviiic	Black	Hispanic	Other	Native Ameri-	Unknown	Asian	Total % of Cases
					can			
0-1	124	122	12	3	1	1	0	7.2
1-5	312	375	14	6	0	0	1	19.4
5-10	317	298	4	0	0	0	1	16.9
10-15	264	284	30	1	0	0	0	15.8
15-20	208	280	31	0	0	0	0	14.2
20-30	351	493	10	2	2	1	0	23.5
30+	55	55	0	0	0	0	0	3.0