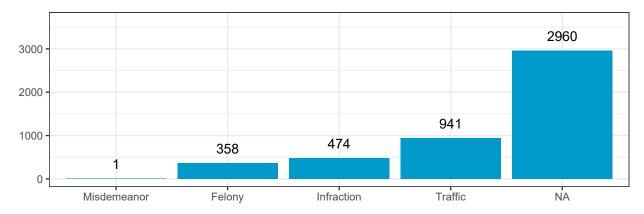
2022 Davie County Debt-Based Driver's License Suspension Fact Sheet

In January 2022 Davie County, NC had 12701 recorded cases with a guilty or responsible verdict and a court mandated fee. Of these, 62.7% of cases were in compliance and 37.3% of cases were in failure to comply (FTC) status. The majority of FTC cases were traffic violations.



Defendant Statistics and Demographics

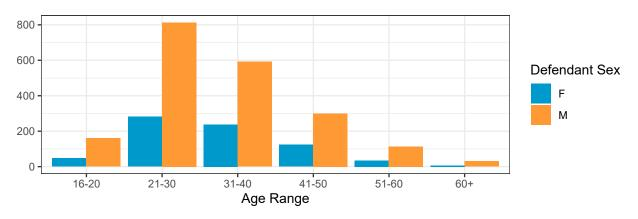
• 454 people had 2 or more traffic cases in FTC status.

County	Total Number of Traffic Violation Cases with a FTC	Total Number of People with a Traffic Violation FTC		
Davie County	3435	2749		

• The majority of defendants with a traffic cases in FTC status were White people (54%). With White men having the most traffic violation cases in FTC status.

Defendant Race	F	М
Native American	1	2
Unknown	2	3
Asian	1	5
Other	9	48
Hispanic	36	260
Black	212	688
White	469	1013

• The majority of defendants with a traffic cases in FTC status were 21-30 years old (40%).²

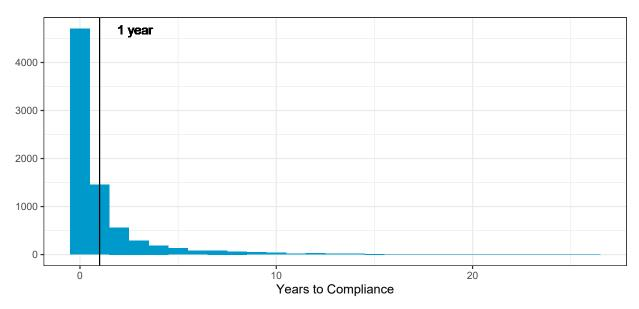


¹This estimate includes cases with guilty to lesser (GL), guilty (GU), prayer for judgement (PJ), responsible to lesser (RL), and responsible (RS) verdicts.

²While the age was not provided in the original data, it was calculated from the defendant's birthday and disposition date.

Length in FTC Status

• 72.1% of cases were in compliance after 1 year of receiving FTC status.



Years to Compliance	White	Black	Hispanic	Other	Asian	Native Ameri- can	Unknown	Total % of Cases
0-1	3381	1560	363	115	34	10	4	72.1
1-2	497	289	39	9	2	0	0	11.0
2-3	226	140	23	4	0	1	0	5.2
3-4	139	69	8	1	0	0	1	2.9
4-5	111	49	6	4	0	1	0	2.3
5-10	199	130	15	6	0	1	0	4.6
10-15	53	41	2	0	0	0	0	1.3
15-20	21	11	0	0	0	0	0	0.4
20+	9	12	0	1	0	0	0	0.3

• For all traffic cases in Davie County in FTC status in January 2022, the average length in FTC was 11 years.

Years in FTC	White	Black	Hispanic	Other	Asian	Native Ameri-	Unknown	Total % of Cases
						can		
0-1	108	87	16	7	2	0	0	6.4
1-5	559	320	73	27	1	3	1	28.5
5-10	442	249	75	9	3	0	3	22.6
10-15	161	95	71	4	0	0	0	9.6
15-20	158	104	61	4	0	2	0	9.5
20-30	430	277	39	20	0	0	1	22.2
30+	29	17	0	0	0	0	0	1.3