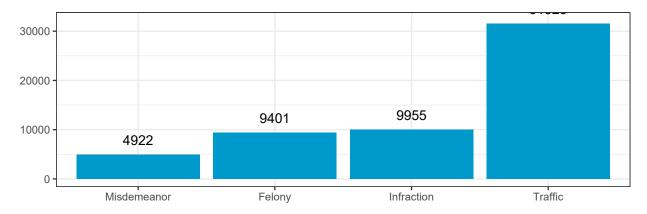
## 2022 Forsyth County Debt-Based Driver's License Suspension Fact Sheet

In January 2022 Forsyth County, NC had 108052 recorded cases with a guilty or responsible verdict and a court mandated fee.<sup>1</sup> Of these, 48.4% of cases were in compliance and 51.6% of cases were in failure to comply (FTC) status. **The majority of FTC cases were traffic violations.** 



## **Defendant Statistics and Demographics**

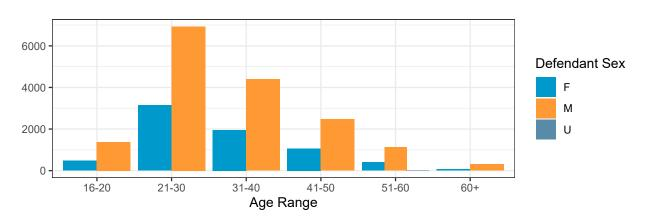
• 8166 people had 2 or more traffic cases in FTC status.

County	Total Number of Traffic Violation Cases with a FTC	Total Number of People with a Traffic Violation FT			
Forsyth County	41157	23750			

• The majority of defendants with a traffic cases in FTC status were Black people (56%). With Black men having the most traffic violation cases in FTC status.

F	М	U
0	9	1
13	22	0
6	35	0
76	278	0
701	3047	0
2102	4264	0
4220	8969	0
	13 6 76 701 2102	0 9 13 22 6 35 76 278 701 3047 2102 4264

• The majority of defendants with a traffic cases in FTC status were 21-30 years old (42%).<sup>2</sup>

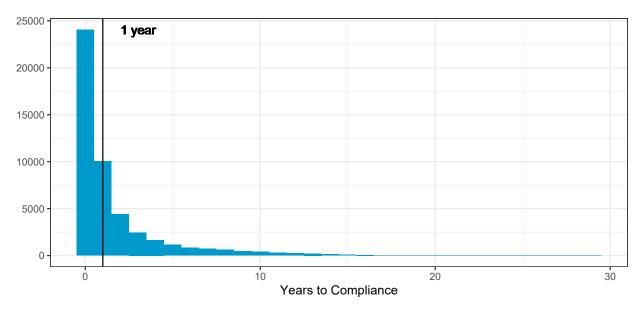


<sup>&</sup>lt;sup>1</sup>This estimate includes cases with guilty to lesser (GL), guilty (GU), prayer for judgement (PJ), responsible to lesser (RL), and responsible (RS) verdicts.

<sup>&</sup>lt;sup>2</sup>While the age was not provided in the original data, it was calculated from the defendant's birthday and disposition date.

## **Length in FTC Status**

• 62.9% of cases were in compliance after 1 year of receiving FTC status.



Years to Compliance	Black	White	Hispanic	Other	Asian	Native Ameri- can	Unknown	Total % of Cases
0-1	17170	10068	2045	466	86	44	12	62.9
1-2	3977	1756	414	68	11	8	2	13.1
2-3	2065	891	192	46	4	3	0	6.7
3-4	1314	539	105	22	1	1	0	4.2
4-5	913	341	75	15	1	2	0	2.8
5-10	2366	806	172	26	0	2	0	7.1
10-15	831	290	37	6	0	3	1	2.5
15-20	176	62	4	0	0	1	0	0.5
20+	60	29	1	0	0	0	0	0.2

• For all traffic cases in Forsyth County in FTC status in January 2022, the average length in FTC was 9 years.

Years in FTC	Black	White	Hispanic	Other	Asian	Native Ameri-	Unknown	Total % of Cases
						can		
0-1	879	365	215	33	3	1	0	3.6
1-5	6811	2556	1221	164	23	28	8	26.2
5-10	7967	3085	1725	158	22	20	5	31.5
10-15	6003	1993	1297	59	3	5	2	22.7
15-20	1413	668	559	22	2	3	0	6.5
20-30	1922	984	479	88	3	6	0	8.4
30+	267	136	0	8	0	1	0	1.0