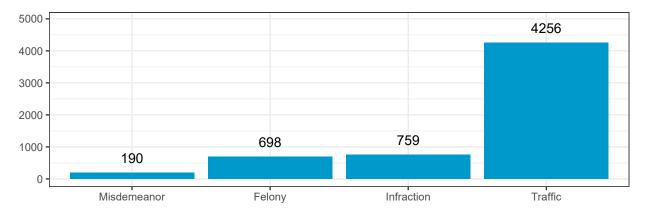
2022 Gaston County Debt-Based Driver's License Suspension Fact Sheet

In January 2022 Gaston County, NC had 37757 recorded cases with a guilty or responsible verdict and a court mandated fee. Of these, 84.4% of cases were in compliance and 15.6% of cases were in failure to comply (FTC) status. The majority of FTC cases were traffic violations.



Defendant Statistics and Demographics

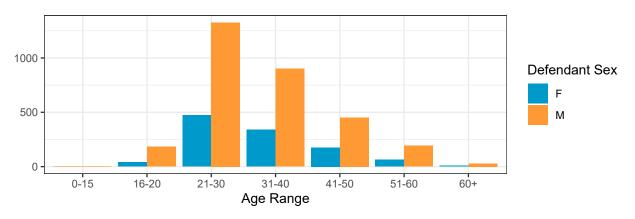
• 572 people had 2 or more traffic cases in FTC status.

County	Total Number of Traffic Violation Cases with a FTC	Total Number of People with a Traffic Violation FTC			
Gaston County	4934	4189			

• The majority of defendants with a traffic cases in FTC status were White people (52%). With White men having the most traffic violation cases in FTC status.

Defendant Race	М	F	U
Unknown	4	1	1
Native American	6	0	0
Asian	11	0	0
Other	28	5	0
Hispanic	158	20	0
Black	1356	442	0
White	1524	633	0

• The majority of defendants with a traffic cases in FTC status were 21-30 years old (43%).²

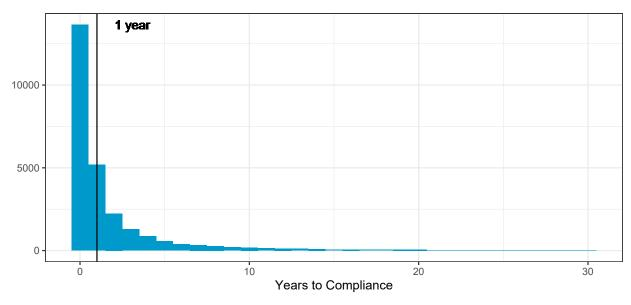


¹This estimate includes cases with guilty to lesser (GL), guilty (GU), prayer for judgement (PJ), responsible to lesser (RL), and responsible (RS) verdicts.

²While the age was not provided in the original data, it was calculated from the defendant's birthday and disposition date.

Length in FTC Status

• 65% of cases were in compliance after 1 year of receiving FTC status.



Years to Compliance	White	Black	Hispanic	Other	Asian	Native Ameri- can	Unknown	Total % of Cases
0-1	9356	6957	398	97	51	20	10	65.0
1-2	1706	1378	60	18	10	7	2	12.2
2-3	910	680	31	17	5	0	2	6.3
3-4	577	444	30	1	0	1	0	4.0
4-5	360	314	17	1	1	3	1	2.7
5-10	811	725	11	5	2	0	4	6.0
10-15	288	301	7	1	1	2	0	2.3
15-20	150	120	10	2	2	0	0	1.1
20+	49	42	0	1	1	0	0	0.4

• For all traffic cases in Gaston County in FTC status in January 2022, the average length in FTC was 11 years.

Years in FTC	Black	White	Hispanic	Other	Asian	Native Ameri- can	Unknown	Total % of Cases
0-1	90	80	9	7	1	1	0	3.7
1-5	1128	1037	83	24	8	2	2	45.4
5-10	280	321	30	6	0	1	2	12.7
10-15	67	90	5	2	2	0	1	3.3
15-20	194	309	56	1	0	2	1	11.2
20-30	360	621	14	7	0	2	0	20.0
30+	65	114	0	1	0	0	0	3.6