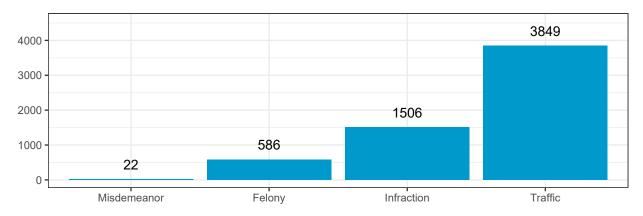
## 2022 Sampson County Debt-Based Driver's License Suspension Fact Sheet

In January 2022 Sampson County, NC had 12664 recorded cases with a guilty or responsible verdict and a court mandated fee.<sup>1</sup> Of these, 52.9% of cases were in compliance and 47.1% of cases were in failure to comply (FTC) status. **The majority of FTC cases were traffic violations.** 



## **Defendant Statistics and Demographics**

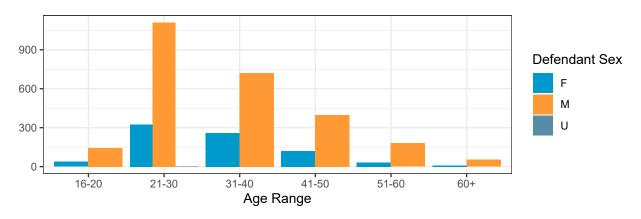
• 775 people had 2 or more traffic cases in FTC status.

County	Total Number of Traffic Violation Cases with a FTC	Total Number of People with a Traffic Violation FTC		
Sampson County	4416	3422		

• The majority of defendants with a traffic cases in FTC status were Black people (53%). With Black men having the most traffic violation cases in FTC status.

Defendant Race	М	F	U
Asian	2	0	0
Unknown	5	1	5
Native American	23	10	0
Other	232	22	0
Hispanic	474	74	0
White	528	250	0
Black	1368	428	0

• The majority of defendants with a traffic cases in FTC status were 21-30 years old (42%).<sup>2</sup>

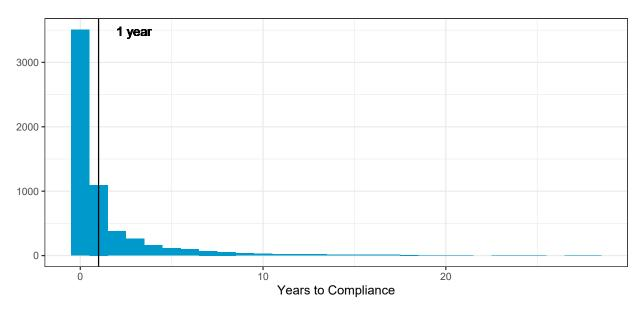


<sup>&</sup>lt;sup>1</sup>This estimate includes cases with guilty to lesser (GL), guilty (GU), prayer for judgement (PJ), responsible to lesser (RL), and responsible (RS) verdicts.

<sup>&</sup>lt;sup>2</sup>While the age was not provided in the original data, it was calculated from the defendant's birthday and disposition date.

## **Length in FTC Status**

• 69.9% of cases were in compliance after 1 year of receiving FTC status.



Years to Compliance	Black	White	Hispanic	Other	Native Ameri- can	Unknown	Asian	Total % of Cases
0-1	2405	1123	334	149	37	7	4	69.9
1-2	398	153	39	28	3	2	0	10.7
2-3	164	67	23	25	2	0	0	4.8
3-4	120	66	12	19	2	1	0	3.8
4-5	87	29	10	4	1	1	0	2.3
5-10	209	88	22	9	2	0	0	5.7
10-15	64	23	7	1	1	0	0	1.7
15-20	33	7	0	3	0	0	0	0.7
20+	18	3	0	0	0	0	0	0.4

• For all traffic cases in Sampson County in FTC status in January 2022, the average length in FTC was 12 years.

Years in FTC	Black	White	Hispanic	Other	Native Ameri- can	Unknown	Asian	Total % of Cases
0-1	264	90	75	13	3	1	0	10.1
						<b>±</b>	U	
1-5	478	221	154	20	14	0	0	20.0
5-10	378	151	184	61	11	3	0	17.8
10-15	335	158	159	21	5	2	1	15.4
15-20	299	111	124	42	4	2	1	13.1
20-30	576	210	25	173	7	4	0	22.4
30+	34	6	0	15	0	0	0	1.2